#### Statistical Machine Translation Part IV – Log-Linear Models

**Alexander Fraser** 

CIS, LMU München

2016.11.15 WSD and MT

#### Where we have been

- Solving a problem where we are predicting a structured output:
  - Problem definition
  - Evaluation, i.e., how will we evaluate progress?
  - Model
  - Training = parameter estimation
- Still to come:
  - Search (= decoding, for SMT)

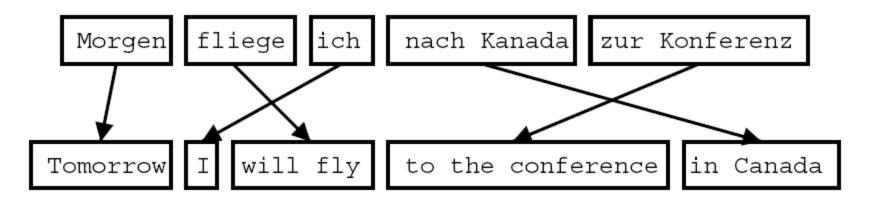
## Where we are going today

- The generative models we have seen so far are good, but we can do better
  - Switch to discriminative models (this will be defined later)
  - We will see that this frees us from the structure of the generative model!
    - We can concentrate on new knowledge sources
    - Also, no more annoying open parameters
  - The kind of model I will present is used practically everywhere in NLP these days

#### Outline

- Recap: original phrase-based model
- Optimizing parameters
- Deriving the log-linear model
- Tuning the log-linear model
- Adding new features

#### Phrase-based translation



- Foreign input is segmented in phrases
  - any sequence of words, not necessarily linguistically motivated
- Each phrase is translated into English
- Phrases are reordered

#### Phrase-based translation model

- Major components of phrase-based model
  - phrase translation model  $\phi(\mathbf{f}|\mathbf{e})$
  - reordering model d
  - language model  $p_{\text{LM}}(\mathbf{e})$
- Bayes rule

$$\begin{split} \mathrm{argmax}_{\mathbf{e}} p(\mathbf{e}|\mathbf{f}) &= \mathrm{argmax}_{\mathbf{e}} p(\mathbf{f}|\mathbf{e}) p(\mathbf{e}) \\ &= \mathrm{argmax}_{\mathbf{e}} \phi(\mathbf{f}|\mathbf{e}) p_{\mathrm{LM}}(\mathbf{e}) \omega^{\mathrm{length}(\mathbf{e})} \end{split}$$

- Sentence  $\mathbf{f}$  is decomposed into I phrases  $\bar{f}_1^I = \bar{f}_1,...,\bar{f}_I$
- Decomposition of  $\phi(\mathbf{f}|\mathbf{e})$

$$\phi(\bar{f}_1^I | \bar{e}_1^I) = \prod_{i=1}^I \phi(\bar{f}_i | \bar{e}_i) d(a_i - b_{i-1})$$

#### Outline

- Recap
- Optimizing parameters
- Deriving the log-linear model
- Tuning the log-linear model
- Adding new features

#### Introduction

 We have seen that using Bayes' Rule we can decompose the problem of maximizing P(e|f)

```
argmax P(e|f) = argmax P(f|e) P(e)
e e
```

## Basic phrase-based model

- We make the Viterbi assumption for alignment (not summing over alignments, just taking the best one)
- We know how to implement P(f,a|e) using a phrasebased translation model composed of a phrasegeneration model and a reordering model
- We know how to implement P(e) using a trigram model and a length bonus

$$P_{TM}(f, a | e) P_{D}(a) P_{LM}(e) C^{length(e)}$$

## Example

Source: |Morgen| |fliege| |ich| |nach Kanada|

Hyp 1: |Tomorrow| || || || || will fly| || to Canada|

Hyp 2: |Tomorrow| |fly| |I| |to Canada|

 What do we expect the probabilities (or probability-like scores) to look like qualitatively?

	Phrase Trans	Reordering	Trigram LM	Length bonus
Нур 1	Good	Z^4 < 1	Good	C^6
Hyp 2	Good	Z^0 = 1	Bad	C^5 < C^6

# What determines which hyp is better?

- Which hyp gets picked?
  - Length bonus and trigram "like" hyp 1
  - Reordering "likes" hyp 2
- If we optimize Z and C for best performance, we will pick hyp 1

	Phrase Trans	Reordering	Trigram LM	Length bonus
Нур 1	Good	Z^4 < 1	Good	C^6
Hyp 2	Good	Z^0 = 1	Bad	C^5 < C^6

#### How to optimize Z and C?

- Take a new corpus "dev" (1000 sentences, with gold standard references so we can score BLEU)
- Try out different parameters. [Take last C and Z printed]. How many runs?

```
Best = 0;
For (Z = 0; Z <= 1.0; Z += 0.1)
  For (C = 1.0; C <= 3.0; C += 0.1)
    Hyp = run decoder(C, Z, dev)
    If (BLEU(Hyp) > Best)
    Best = BLEU(Hyp)
    Print C and Z
```

## Adding weights

- But what if we know that the language model is really good; or really bad?
- We can take the probability output by this model to an exponent

$$P_{LM}(e)^{\lambda_{LM}}$$

- If we set the exponent to a very large positive number then we trust  $P_{LM}(e)$  very much
  - If we set the exponent to zero, we do not trust it at all (probability is always 1, no matter what e is)

Add a weight for each component

(Note, omitting length bonus here, it will be back soon; we'll set C to 1 for now so it is gone)

$$P_{TM}(f, a \mid e)^{\lambda_{TM}} P_{D}(a)^{\lambda_{D}} P_{LM}(e)^{\lambda_{LM}}$$

 To get a conditional probability, we will divide by all possible strings e and all possible alignments a

$$P(e, a | f) = \frac{P_{TM}(f, a | e)^{\lambda_{TM}} P_{D}(a)^{\lambda_{D}} P_{LM}(e)^{\lambda_{LM}}}{\sum_{e', a'} P_{TM}(f, a' | e')^{\lambda_{TM}} P_{D}(a')^{\lambda_{D}} P_{LM}(e')^{\lambda_{LM}}}$$

 To solve the decoding problem we maximize over e and a. But the term in the denominator is constant!

$$\underset{e,a}{\operatorname{argmax}} P(e, a \mid f) = \underset{e,a}{\operatorname{argmax}} \frac{P_{TM}(f, a \mid e)^{\lambda_{TM}} P_{D}(a)^{\lambda_{D}} P_{LM}(e)^{\lambda_{LM}}}{\sum_{e', a'} P_{TM}(f, a' \mid e')^{\lambda_{TM}} P_{D}(a')^{\lambda_{D}} P_{LM}(e')^{\lambda_{LM}}}$$

= argmax<sub>e,a</sub> 
$$P_{TM}$$
 (f, a | e) <sup>$\lambda_{TM}$</sup>   $P_{D}$  (a) <sup>$\lambda_{D}$</sup>   $P_{LM}$  (e) <sup>$\lambda_{LM}$</sup> 

- Now let's add C back in and take the log (see formulation in a couple of slides)
- We now have two problems
  - Optimize Z and C and the three lambdas
  - Exponentiation is slow
    - Let's solve this one first...

## Log probabilities

- Convenient to work in log space
- Use log base 10 because it is easy for humans
- log(1)=0 because  $10^0 = 1$
- $\log(1/10)=-1$  because  $10^{-1}=1/10$
- $\log(1/100) = -2$  because  $10^{-2} = 1/100$
- Log(a\*b) = log(a) + log(b)
- Log(a^b) = b log(a)

$$\begin{split} & \underset{e,a}{\text{argmax}}_{e,a} P(e,a \mid f) \\ &= \underset{e,a}{\text{argmax}}_{e,a} \ P_{TM} \left(f,a \mid e\right)^{\lambda_{TM}} \ P_{D} \left(a\right)^{\lambda_{D}} \ P_{LM} \left(e\right)^{\lambda_{LM}} C^{\text{length}(e)} \end{split}$$

```
\begin{split} & \operatorname{argmax}_{e,a} P(e,a \mid f) \\ & = \operatorname{argmax}_{e,a} \ P_{TM} \left( f, \, a \mid e \right)^{\lambda_{TM}} \ P_{D} \left( a \right)^{\lambda_{D}} \ P_{LM} \left( e \right)^{\lambda_{LM}} C^{\operatorname{length}(e)} \\ & = \operatorname{argmax}_{e,a} \ \log(P_{TM} \left( f, \, a \mid e \right)^{\lambda_{TM}} \ P_{D} \left( a \right)^{\lambda_{D}} \ P_{LM} \left( e \right)^{\lambda_{LM}} C^{\operatorname{length}(e)}) \end{split}
```

```
\begin{split} & \operatorname{argmax}_{e,a} P(e,a \mid f) \\ & = \operatorname{argmax}_{e,a} \ P_{TM} \left( f, a \mid e \right)^{\lambda_{TM}} \ P_D \left( a \right)^{\lambda_D} \ P_{LM} (e)^{\lambda_{LM}} \ C^{\operatorname{length}(e)} \\ & = \operatorname{argmax}_{e,a} \log (P_{TM} \left( f, a \mid e \right)^{\lambda_{TM}} \ P_D \left( a \right)^{\lambda_D} \ P_{LM} (e)^{\lambda_{LM}} \ C^{\operatorname{length}(e)} \right) \\ & = \operatorname{argmax}_{e,a} \log (P_{TM} \left( f, a \mid e \right)^{\lambda_{TM}} \right) + \log (P_D \left( a \right)^{\lambda_D} \right) \\ & + \log (P_{TM} \left( e \right)^{\lambda_{LM}} \right) + \log (C^{\operatorname{length}(e)})) \end{split}
```

```
\operatorname{argmax}_{e,a} P(e, a \mid f)
               = argmax<sub>e.a</sub> P_{TM}(f, a \mid e)^{\lambda_{TM}} P_{D}(a)^{\lambda_{D}} P_{IM}(e)^{\lambda_{LM}} C^{\text{length}(e)}
                = argmax<sub>e.a</sub> log(P_{TM} (f, a | e)<sup>\lambda_{TM}</sup> P_D (a)<sup>\lambda_D</sup> P_{TM} (e)<sup>\lambda_{LM}</sup> C^{\text{length(e)}})
                 = argmax<sub>e,a</sub> log(P_{TM}(f, a | e)^{\lambda_{TM}}) + log(P_{D}(a)^{\lambda_{D}})
                       +\log(P_{IM}(e)^{\lambda_{LM}}) + \log(C^{\text{length}(e)})
                 = argmax<sub>e.a</sub> \lambda_{TM} \log(P_{TM}(f, a \mid e)) + \lambda_D \log(P_D(a))
                       +\lambda_{IM}\log(P_{IM}(e)) + \log(C^{\text{length}(e)})
```

# Let's change the length bonus

= argmax<sub>e,a</sub> 
$$\lambda_{TM} \log(P_{TM}(f, a | e)) + \lambda_{D} \log(P_{D}(a))$$
  
+  $\lambda_{LM} \log(P_{LM}(e)) + \lambda_{LB} \log(10^{\text{length(e)}})$ 

= argmax<sub>e,a</sub> 
$$\lambda_{TM} \log(P_{TM}(f, a | e)) + \lambda_{D} \log(P_{D}(a))$$
  
+  $\lambda_{LM} \log(P_{LM}(e)) + \lambda_{LB} \operatorname{length}(e)$ 

We set C=10 and add a new lambda, then simplify

## Length penalty

= argmax<sub>e,a</sub> 
$$\lambda_{TM} \log(P_{TM}(f, a | e)) + \lambda_D \log(P_D(a))$$
  
+  $\lambda_{LM} \log(P_{LM}(e)) + \lambda_{LP}(-length(e))$ 

We like the values we work with to be zero or less (like log probabilities)

We change from a length bonus to a length penalty (LP)

But we know we want to encourage longer strings so we expect that this lambda will be negative!

## Reordering

= argmax<sub>e,a</sub> 
$$\lambda_{TM} \log(P_{TM}(f, a | e)) + \lambda_{D}(-D(a))$$
  
+  $\lambda_{LM} \log(P_{LM}(e)) + \lambda_{LP}(-length(e))$ 

Do the same thing for reordering. As we do more jumps, "probability" should go down.

So use -D(a)

D(a) is the sum of the jump distances (4 for hyp 1 in our previous example)

#### Log-linear model

- So we now have a log-linear model with four components, and four lambda weights
  - The components are called feature functions
    - Given f, e and/or a they generate a log probability value
    - Or a value looking like a log probability (Reordering, Length Penalty)
  - Other names: features, sub-models
- This is a discriminative model, not a generative model

#### The birth of SMT: generative models

• The definition of translation probability follows a mathematical derivation

$$\operatorname{argmax}_{\mathbf{e}} p(\mathbf{e}|\mathbf{f}) = \operatorname{argmax}_{\mathbf{e}} p(\mathbf{f}|\mathbf{e}) \ p(\mathbf{e})$$

 Occasionally, some independence assumptions are thrown in for instance IBM Model 1: word translations are independent of each other

$$p(\mathbf{e}|\mathbf{f}, a) = \frac{1}{Z} \prod_{i} p(e_i|f_{a(i)})$$

- Generative story leads to straight-forward estimation
  - maximum likelihood estimation of component probability distribution
  - EM algorithm for discovering hidden variables (alignment)

#### Discriminative vs. generative models

- Generative models
  - translation process is broken down to steps
  - each step is modeled by a probability distribution
  - each probability distribution is estimated from the data by maximum likelihood
- Discriminative models
  - model consist of a number of features (e.g. the language model score)
  - each feature has a weight, measuring its value for judging a translation as correct
  - feature weights are optimized on development data, so that the system output matches correct translations as close as possible

## Search for the log-linear model

- We've derived the log-linear model!
- Next time we will talk about how to find the English string (and alignment) of maximum probability
  - For the old phrase-based model, the decoder needs to multiply unweighted probabilities as it did before
  - We only change it to **sum** (lambdas times log probabilities), to maximize this:

= argmax<sub>e,a</sub> 
$$\lambda_{TM} \log(P_{TM}(f | e)) + \lambda_D(-D(a))$$
  
+  $\lambda_{LM} \log(P_{LM}(e)) + \lambda_{LP}(-length(e))$ 

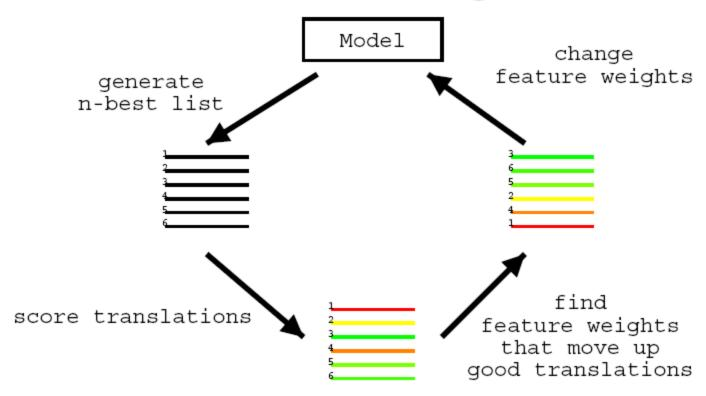
# Discriminative training problem: optimizing lambda

- We are looking for the best lambda vector
  - A lambda vector consists of lambda scalars (4 for our model right now)
- How do we get an optimal lambda vector?
- We can use nested for-loops as we did before for C and Z
  - We need to try out a lot of values for the lambda scalars though, the differences could be very subtle
  - Many, many decoder runs; these take 10 minutes or longer each!
- At least we can reduce number of decoder runs
  - Use n-best lists

#### Discriminative training

- Training set (*development set*)
  - different from original training set
  - small (maybe 1000 sentences)
  - must be different from test set
- Current model translates this development set
  - n-best list of translations (n=100, 10000)
  - translations in n-best list can be scored
- Feature weights are adjusted
- N-Best list generation and feature weight adjustment repeated for a number of iterations

#### Learn feature weights



Source: | Morgen | | fliege | | ich | | nach Kanada |

Hyp 1: |Tomorrow| | | | | | | will fly | | to Canada |

Hyp 2: |Tomorrow| |fly| |I| |to Canada|

#### Assume that Hyp 1 has a better BLEU score

	Phrase Trans	Reordering	Trigram LM	Length
Нур 1	-1	-4	-3	-6
Hyp 2	-1	0	-5	-5

Suppose we start with an initial lambda vector: 1 1 1 -1

Then: hyp 1 has a log score of -2 (1/100 probability)

hyp 2 has a log score of -1 (1/10 probability)

This is poor! Hyp 2 will be selected

	Phrase Trans	Reordering	Trigram LM	Length
Нур 1	-1	-4	-3	-6
Hyp 2	-1	0	-5	-5

We would like to find a vector like: 1 0.5 2 -1

hyp 1 has a log score of -3

hyp 2 has a log score of -6

Hyp 1 is correctly selected!

	Phrase Trans	Reordering	Trigram LM	Length
Нур 1	-1	-4	-3	-6
Hyp 2	-1	0	-5	-5

N-best lists contain several sentences and hypotheses for each sentence

The lambda vector 1 0.5 2 -1 picks Hyp 1 in the first sentence, and Hyp 2 in the second sentence.

Suppose sentence 2 Hyp 1 is better. Then choose a lambda like: 3 0.5 2 -1

It is easy to see that this does not change the ranking of the hypotheses in sentence 1.

Sentence	Hypothesis	Phrase Trans	Reordering	Trigram LM	Length bonus
1	Нур 1	-1	-4	-3	-6
1	Hyp 2	-1	0	-5	-5
2	Нур 1	-2	0	-3	-3
2	Hyp 2	-3	0	-2	-3

## N-best lists result in big savings

 Run the for-loops on a small collection of hypotheses, do decoder runs only when you have good settings

Initialize: start with empty hypothesis collection LOOP:

- Run the decoder with current lambda vector and add n-best list hypotheses to our collection
- Score collection of hypotheses with BLEU
- Use nested-for-loop to change individual lambda scalars in vector to get better BLEU on collection
- End program if lambda vector did not change

- OK, so we know how to set the lambda vector for our four feature functions
  - This means depending on the task we might, for instance, penalize reordering more or less
  - This is determined automatically by the performance on the dev corpus
- But what about new features?

#### **New Feature Functions**

- We can add new feature functions!
  - Simply add a new term and an associated lambda
  - Can be function of e, f and/or a
  - Can be either log probability (e.g., Trigram), or just look like one (e.g., Length Penalty)
- These can be very complex features to very simple features
  - Length penalty is simple
  - Phrase translation is complex
  - With right lambda settings they will trade-off against each other well!

#### **New Feature Functions**

- Features can overlap with one another!
  - In a generative model we do a sequence of steps, no overlapping allowed
  - In Model 1, you can't pick a generated word using two probability distributions
    - Note: Interpolation is not an answer here, would add the optimization of the interpolation weight into EM
    - Better to rework generative story if you must (this is difficult)
  - With a log-linear model we can score the probability of a phrase block using many different feature functions, because the model is not generative

#### Knowledge sources

- Many different knowledge sources useful
  - language model
  - reordering (distortion) model
  - phrase translation model
  - word translation model
  - word count
  - phrase count
  - drop word feature
  - phrase pair frequency
  - additional language models
  - additional features

# Revisiting discriminative training: methods to adjust feature weights

- We will wind up with a lot of lambda scalars to optimize
- But there are algorithms to deal with this that are more efficient than nested for-loops
- In all cases, we have the same log-linear model
  - The only difference is in how to optimize the lambdas
  - We saw one way to do this already
    - Using nested for-loops on n-best lists
  - We will keep using n-best lists (but not nested for-loops)

#### Minimum Error Rate Training

- Maximize quality of top-ranked translation
  - Similarity according to metric (BLEU)
  - Implemented in Moses toolkit

#### Och's minimum error rate training (MERT)

• Line search for best feature weights

```
given: sentences with n-best list of
translations
iterate n times
    randomize starting feature weights
    iterate until convergences
    for each feature
    find best feature weight
    update if different from current
return best feature weights found in any
iteration
```

### MERT is like "un-nesting" the for-loops

```
StartLambda = 1 1 1 -1
LOOP:
BestBLEU[1..4] = 0
For (i = 1 to 4)
  TryLambda = StartLambda
  For (L = 1.0; L <= 3.0; L += 0.1)
    TryLambda[i] = L
    Hyp = best_hyps_from_nbest_list(TryLambda)
    If (BLEU(Hyp) > BestBLEU[i])
        BestBLEU[i] = BLEU(Hyp)
        BestLambda[i] = L
```

Then simply check BestBLEU[1..4] for the best score.

Suppose it is BestBLEU[2].

Set StartLambda[2] = BestLambda[2] and go to top of loop (until you get no improvement).

#### However MERT is better than that

- We will not check discrete values (1.0, 1.1, ..., 3.0)
- We will instead do an exact line minimization in one pass through the n-best list
- Key observation is that varying just one weight means:
  - The score of each hypothesis (as we vary the weight) can be viewed as a line
  - For each sentence, we can look at the intercept points of these lines to see where the hypothesis with the best model score changes

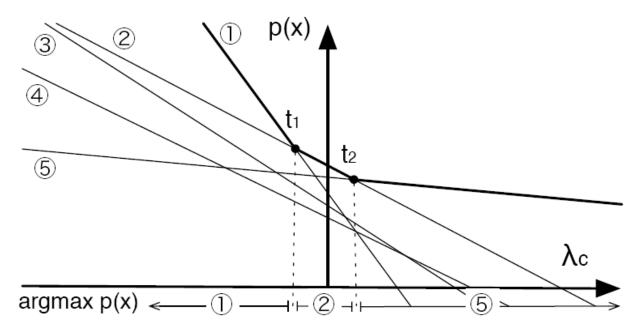
#### Find Best Feature Weight

- Core task:
  - find optimal value for one parameter weight  $\lambda$
  - ... while leaving all other weights constant
- Score of translation i for a sentence **f**:

$$p(\mathbf{e}_i|\mathbf{f}) = \lambda a_i + b_i$$

- Recall that:
  - we deal with 100s of translations  $e_i$  per sentence f
  - we deal with 100s or 1000s of sentences f
  - we are trying to find the value  $\lambda$  so that over all sentences, the error score is optimized

#### Translations for one Sentence



- each translation is a line  $p(\mathbf{e}_i|\mathbf{f}) = \lambda a_i + b_i$
- ullet the model-best translation for a given  $\lambda$  (x-axis), is highest line at that point
- ullet there are one a few *threshold points*  $t_j$  where the model-best line changes

#### Finding the Optimal Value for $\lambda$

- Real-valued  $\lambda$  can have infinite number of values
- But only on threshold points, one of the model-best translation changes

#### $\Rightarrow$ Algorithm:

- find the threshold points
- for each interval between threshold points
  - \* find best translations
  - \* compute error-score
- pick interval with best error-score

# Minimum Error Rate Training [Och, ACL 2003]

- Maximize quality of top-ranked translation
  - Similarity according to metric (BLEU)
- This approach only works with up to around 20 feature functions
  - But very fast and easy to implement
- Implementation comes with Moses

# Maximum Entropy [Och and Ney, ACL 2002]

- Match expectation of feature values of model and reference translation
- Log-linear models are also sometimes called
   Maximum Entropy models (when trained this way)
- Great for binary classification, very many lightweight features
  - Also is a convex optimization no problems with local maxima in the optimization
- Doesn't work well for SMT

# Ordinal Regression [Chiang et al., NAACL 2009; many others previously]

- Separate k worst from the k best translations
  - E.g., separate hypotheses with lowest BLEU from hypotheses with highest BLEU
  - Approximately maximizes the margin
    - Support Vector machines do this non-approximately (but are too slow)
  - Often done in an online fashion, one sentence at a time (i.e., original Chiang approach)
- Recently become very popular
- Moses comes with Batch MIRA (not online), we use this
- Related approach (also in Moses) is Pairwise Ranking Optimization
- Both approaches scale to thousands of feature functions

#### Conclusion

- We have defined log-linear models
- And shown how to automatically tune them
- Log-linear models allow us to use any feature function that our decoder can score
  - Must be able to score a partial hypothesis extended from left to right (decoding/search lecture)
- Log-linear models are now used almost everywhere (also in non-structured prediction)

Thanks for your attention!

#### **BLEU** error surface

Varying one parameter: a rugged line with many local optima

